# **CFS Geared Share**



# Investment Option Profile - May 2024

	3 month (%)	6 month (%)	1 year (%) pa	3 years (%) pa	5 years (%) pa	10 years (%) pa	Since inception	Inception date	Fund size
Investments	1.26	22.61	24.99	5.88	13.43	13.23	14.15	Aug 1997	\$1,644.59m
Distribution Return	0.91	1.79	7.31	14.92	14.00	13.79	9.04		
Growth Return	0.35	20.82	17.68	-9.04	-0.57	-0.56	5.11		
Personal Super	1.71	21.40	23.91	8.24	15.06	14.74	13.82	Jul 2004	\$1,599.66m
Retirement	1.89	23.97	27.00	9.15	16.77	16.51	15.23	Sep 2004	\$201.75m
Benchmark <sup>^</sup>	1.05	10.53	13.05	7.40	8.24	7.97	8.74		

<sup>^</sup> S&P/ASX 100 Accumulation Index (100%)

Returns are calculated on a cumulative year-on-year basis which are then annualised. For funds that have been in existence for less than one year, the since inception performance is actual performance since inception and not annualised. Calculations are based on exit price to exit price with distributions reinvested, after ongoing fees and expenses but excluding individual tax, member fees and entry fees (if applicable). Please refer to the PDS for full details of the applicable fees, costs, and benchmarks.

#### Investment objective

To magnify long-term returns from capital growth by borrowing to invest in large Australian companies. The option aims to outperform the S&P/ASX 100 Accumulation Index over rolling seven year periods before fees and taxes.

#### **Investment strategy**

The option generally invests in large, high quality companies with strong balance sheets and earnings. The option's gearing effectively magnifies returns from the underlying investments, whether they are gains or losses. The option predominantly invests in Australian companies and therefore does not hedge currency risk. Where the option borrows in a foreign currency, proceeds will be fully hedged into Australian dollars.

#### **Investment category**

Geared

### Minimum suggested timeframe

At least 7 years

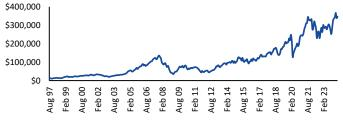
#### Portfolio holdings disclosure

The money in your investment option is invested across a range of assets. To see a full list of holdings for this option, please visit cfs.com.au/PHD

#### **Investment ranges**

Asset class	Range	Benchmark
Australian shares	90% - 100%	100%
Cash	0% - 10%	0%

## Performance chart (\$10,000 invested since inception)



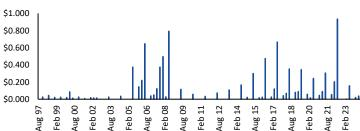
CFS Geared Share returns are calculated using exit price to exit price with distributions reinvested, net of management and transaction costs

#### Asset allocation



#### Disclaimer

# **Distributions (dollars per unit)**



### **Regional allocation**



Avanteos Investments Limited ABN 20 096 259 979, AFSL 245531 (AIL) is the trustee of the Colonial First State FirstChoice Superannuation Trust ABN 26 458 298 557 and issuer of FirstChoice range of super and pension products.

Colonial First State Investments Limited ABN 98 002 348 352. AFSL 232468 (CFSIL) is the responsible entity and issuer of products made available under FirstChoice Investments and FirstChoice Wholesale Investments.

The investment information in this option profile is historical, produced as at the date specified above. The information below (except performance and key data information) relates to the FirstChoice Investments option only. Information for other options in the FirstChoice product range will be different and is available at www.cfs.com.au or by calling us on 13 13 36. We may change asset allocation and securities within the option at any time. Past performance is not an indicator of future performance for this option or any other option available from AIL And CFSIL. This document may include general advice but does not take into account your individual objectives, financial situation, needs or tax circumstances. The Target Market Determinations (TMD) for our financial products can be found at www.cfs.com.au/tmd, which include a description of who a financial product might suit. You should read the relevant Product Disclosure Statement (PDS) and Financial Services Guide (FSG) carefully, assess whether the information is appropriate for you, and consider talking to a financial adviser before making an investment decision. You can get the PDS and FSG at www.cfs.com.au or by calling us on 13 13 36.

Past performance is not an indicator of future performance for this option or any other option available from Colonial First State.

# **CFS Geared Share**

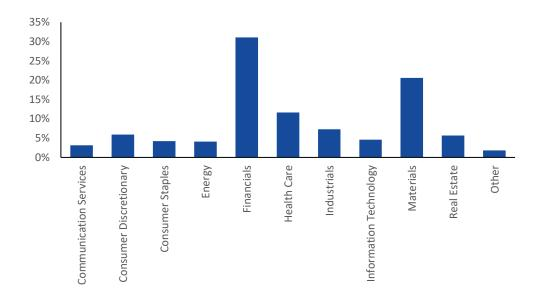


# Investment Option Profile - May 2024

### Top 10 holdings as at 31 May 2024

BHP Group Ltd	11.96%
Commonwealth Bank of Australia	9.89%
CSL Ltd	8.57%
National Australia Bank Ltd	6.41%
Goodman Group	4.54%
QBE Insurance Group Ltd	4.11%
Aristocrat Leisure Ltd	3.87%
Rio Tinto Ltd	3.15%
Santos Ltd	3.05%
ResMed Inc	3.04%

### **Sector Allocation**



#### Disclaimer

Avanteos Investments Limited ABN 20 096 259 979, AFSL 245531 (AIL) is the trustee of the Colonial First State FirstChoice Superannuation Trust ABN 26 458 298 557 and issuer of FirstChoice range of super and pension products.

Colonial First State Investments Limited ABN 98 002 348 352, AFSL 232468 (CFSIL) is the responsible entity and issuer of products made available under FirstChoice Investments and FirstChoice Wholesale Investments.

The investment information in this option profile is historical, produced as at the date specified above. The information below (except performance and key data information) relates to the FirstChoice Investments option only. Information for other options in the FirstChoice product range will be different and is available at www.cfs.com.au or by calling us on 13 13 36. We may change asset allocation and securities within the option at any time. Past performance is not an indicator of future performance for this option or any other option available from AlL And CFSIL. This document may include general advice but does not take into account your individual objectives, financial situation, needs or tax circumstances. The Target Market Determinations (TMD) for our financial products can be found at www.cfs.com.au/tmd, which include a description of who a financial product might suit. You should read the relevant Product Disclosure Statement (PDS) and Financial Services Guide (FSG) carefully, assess whether the information is appropriate for you, and consider talking to a financial adviser before making an investment decision. You can get the PDS and FSG at www.cfs.com.au or by calling us on 13 13 36.